#### Hingham Primary School Progress and Attainment measures 2023

#### **Progress**

#### Progress score in reading, writing and maths 💡

The academic progress that pupils make from the end of key stage 1 to the end of key stage 2.

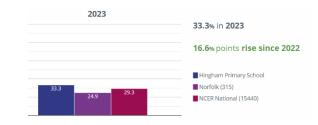
#### Writing Reading Maths The banding for this school is 'well above The banding for this school is 'well above The banding for this school is 'average' average' because the score is greater than because the confidence interval spans both average' because the score is greater than or equal to 3.1, and the entire confidence above and below 0. or equal to 3.2, and the entire confidence interval is above 0. interval is above 0. Banding AVERAGE WELL ABOVE AVERAGE Banding WELL ABOVE AVERAGE Banding Score 2.2 Score 3.6 Score 3.6 -0.6 to 5.0 Confidence interval 🕜 Confidence 0.7 to 6.5 Confidence 0.9 to 6.4 interval 🕜 interval 🕜 Show score details Show score details Show score details Pupils meeting expected standard in reading, writing Pupils achieving at a higher standard in reading, and maths 🕜 writing and maths 🕜 56% 11% School Schoo 4% 52% Local authority Local authority average average 60% 8% England average England average Average score in reading 😯 Average score in maths 🕢 104 103 School School 104 103 Local authority Local authority average average 105 104 England average England average 120 (highest) 120 (highest) 80 (lowest) 100 (expected) 80 (lowest) 100 (expected)

## <u>Attainment</u>

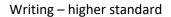
## Reading - achieved standard

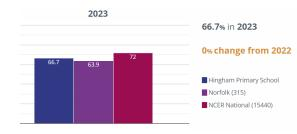
## Reading – higher standard

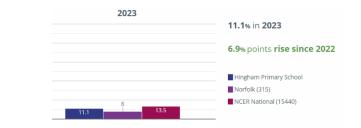




## Writing – achieving standard



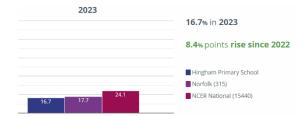




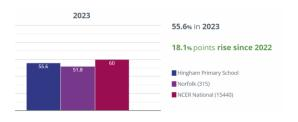
Maths – achieved standard

## Maths – higher standard





# Reading, Writing and Maths combined



# Reading, Writing and Maths combined -

## higher standard

